

### **COVID-19 Impacts** in American Indian **Communities in** the Great Plains Area



Donald Warne, MD, MPH Director. Indians Into Medicine (INMED) Program Director, Public Health Program Associate Dean, Diversity, Equity & Inclusion, School of Medicine and Health Sciences, University of North Dakota

Durado Brooks, MD, MPH Vice President, Cancer Control Interventions American Cancer Society

# Tuesday, May 26, 2020 11:00-12:00pm MT / 12:00-1:00pm CT

 Understand cancer screening recommendations during & after COVID-19

Learn about COVID-19 impact in American Indian communities in the Great Plains Area



# COVID-19 impacts in American Indian communities in the Great Plains Area

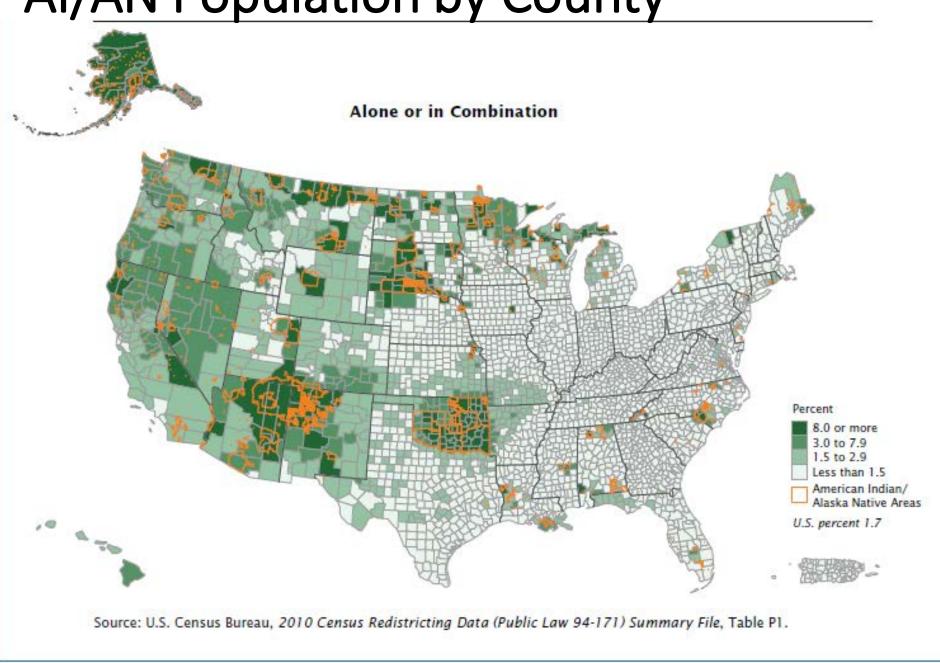
# May 26, 2020

# **Donald Warne, MD, MPH**

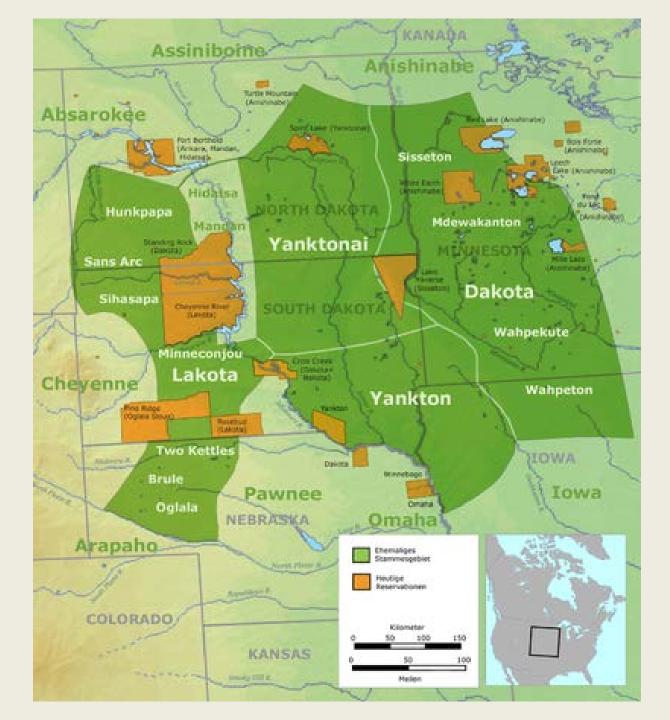
# Oglala Lakota

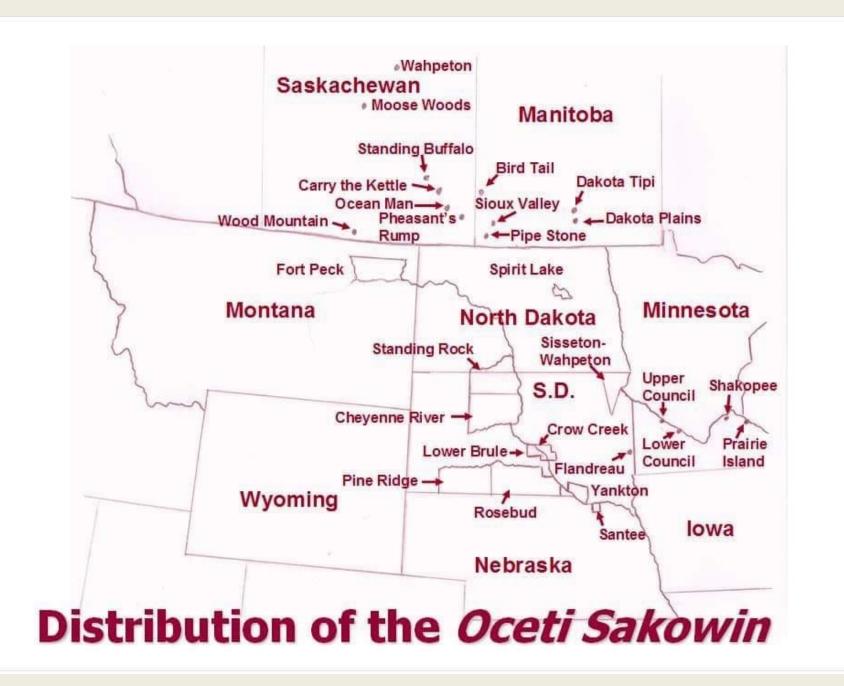
Associate Dean of Diversity, Equity & Inclusion Director, Indians Into Medicine (INMED) Program Director, Master of Public Health Program Professor, Family & Community Medicine University of North Dakota School of Medicine & Health Sciences

# AI/AN Population by County

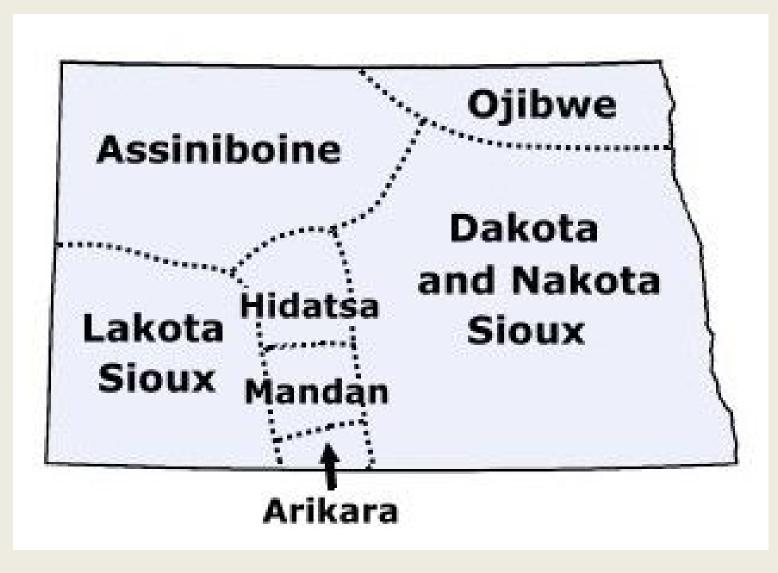


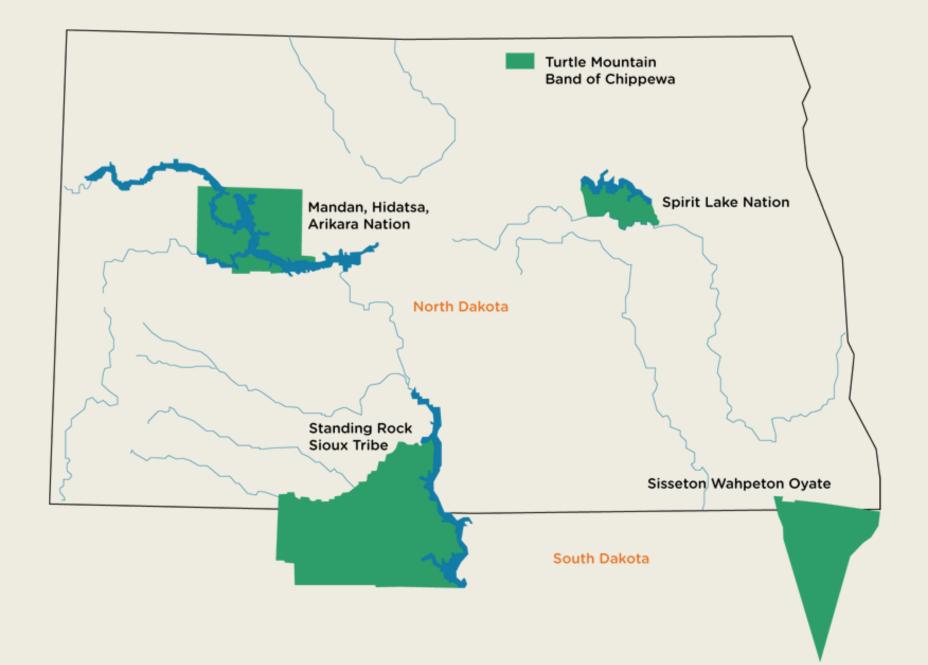

















# **AI Demographics**

- •Over 3 million American Indian Only in 2010 Census
- •Over 5 million Al and 'other' in 2010 Census
- •~60% of AI people live in urban areas
- Indian Health Service serves approximately 2 million ("User Population")
- Annual appropriation for IHS is ~ \$5 billion
- Over 570 federally recognized AI/AN tribes

# **Legal Basis for Federal Services** to American Indians and Alaska Natives

**V** United States Constitution

The Snyder Act of 1921

The Transfer Act of 1954

- Indian Sanitation Facilities and Services Act of 1959
- ✓ The Indian Self-Determination and Education Assistance Act (enacted 1975)
- Indian Health Care Improvement Act of 1976

The Indian Alcohol and Substance Abuse prevention and Treatment Act of 1986

The Indian Child Protection and Family Violence Prevention Act of 1990

This is not an all-inclusive list.

Wichetas: To-sa-quas, (White Tail.) Cho-wash-ta-ha-da, (Runner,) Kow-wah, (Shirt Tail,) Wich-qua-sa-is, (Contrary,) His-si-da-wah, (Stubborn.) Towa-karroes: Ke-chi-ko-ra-ko, (Stubborn,) Nes-ho-chil-lash, (Traveller,) Na-co-ah, (Dangerfield,) Kara-ko-ris, (Deceiver,) Ha-ke-di-ad-ah, (Gallant Man,) Wha-cha-ash-da, (Looker-on,) Wash-le-doi-ro-ka, (Don't you do so,)

Te-ah-kur-rah, (Lightman,)

Wacoes:

Ho-hed-orah, (Long Ways over the River,) Chos-toch-ka-a-wah, (Charger,) Cha-to-wait, (Ghost.) Secretaries: Thomas J. Wilson, Isaac H. Du Val. Witnesses Robt. S. Neighbsor, Hugh Rose. Jno. H. Rollins. Thomas J. Smith, E. Morehouse. Interpreters: Louis Sanches, John Conner, Jim Shaw.

Sar-rah-de-od-a-sa, (Straight Looker.) A-qua-gosh, (Short Tail,) (To each of the names of the Indians is affixed his mark.)

### TREATY WITH THE POTAWATOMI NATION, 1846.

Whereas the various bands of the Pottowautomic Indians, known as June 5 and 17, 15 the Chippewas, Ottawas, and Pottowautomics, the Pottowautomics of <sup>9</sup> Stat. Stat. The Prairie, the Pottowautomics of the Wabash, and the Pottowautomics of <sup>9</sup> Stat. Stat. The Prairie, the Pottowautomics of the Wabash, and the Pottowautomics of <sup>9</sup> Stat. Stat. The Prairie, the Pottowautomics of the Wabash, and the Pottowautomics of <sup>9</sup> Stat. Stat. The Prairie, the Pottowautomics of the Wabash, and the Pottowautomics of <sup>9</sup> Stat. Stat. The Prairie, the Pottowautomics of the Wabash, and the Pottowautomics of <sup>9</sup> Stat. Stat. The Prairie, the Pottowautomics of the Wabash, and the Pottowautomics of <sup>9</sup> Stat. Stat. The Pottowautomics of the Wabash, and the Pottowautomics of <sup>9</sup> Stat. Stat. The Pottowautomics of the Wabash, and the Pottowautomics of <sup>9</sup> Stat. Stat. Stat. The Pottowautomics of the Wabash, and the Pottowautomics of <sup>9</sup> Stat. Stat. The Pottowautomics of the Wabash, and the Pottowautomics of <sup>9</sup> Stat. Stat been separated and located in different countries, and difficulties have arisen as to the proper distribution of the stipulations under various Preamble. treaties, and being the same people by kindred, by feeling, and by language, and having, in former periods, lived on and owned their lands in common; and being desirous to unite in one common country, and again become one people, and receive their annuities and other benefits in common, and to abolish all minor distinctions of bands by which they have heretofore been divided, and are anxious to be known only as the Pottowautomie Nation, thereby reinstating the national character; and

Whereas the United States are also anxious to restore and concentrate said tribes to a state so desirable and necessary for the happiness of their people, as well as to enable the Government to arrange and manage its intercourse with them:

Now, therefore, the United States and the said Indians do hereby agree that said people shall hereafter be known as a nation, to be called the Pottowautomie Nation; and to the following

Articles of a treaty made and concluded at the Agency on the Missouri Articles of a treaty made and concluded at the Agency on the Missouri River, near Council Bluffs, on the fifth day of June, and at Potta-watomie Creek, near the Osage River, south and west of the State of Missouri, on the seventeenth day of the same month, in the year of our Lord one thousand eight hundred and forty-six, between T. P. Andrews, Thomas H. Harvey, and Gideon C. Matlock, commission-ers on the part of the United States, on the one part, and the various bands of the Pottowautomie, Chippewas, and Ottowas Indians on the other neart. other part:

ARTICLE 1. It is solemnly agreed that the peace and friendship which peace and friends is happily exist between the people of the United States and the Pot-ever. towautomie Indians shall continue forever; the said tribes of Indians giving assurance, hereby, of fidelity and friendship to the Government and people of the United States; and the United States giving, at the same time, promise of all proper care and parental protection.

- !

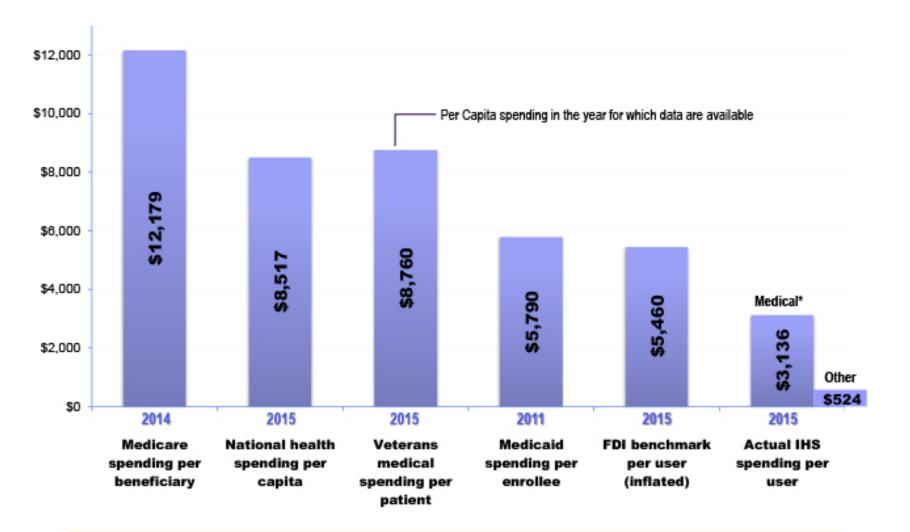
# The I/T/U System

• "|"—Indian Health Service (IHS) Snyder Act • "T"—Tribal "638" Programs • ISDEAA, Title I & Title V • "U"—Urban Indian Health Centers • IHCIA, Title V



# 2015 IHS Expenditures Per Capita and Other Federal Health Care Expenditures Per Capita





See page 2 notes on reverse for sources. \*Payments by other sources for medical services provided to AIANs outside IHS is unknown.

# Impact of COVID-19

- Barriers to services (3 Ts):
  - Testing
  - Contact Tracing
  - Treatment
- Infrastructure
- PPE

# https://www.ihs.gov/coronavirus/

https://gptec.gptchb.org/covid-19/great-plains-area-covid-19-surveillance-data/

# Impact of COVID-19

# **UND Programming**

- MPH and other Graduate students
- PRC Coordination
- Strike Teams
- DACCOTA CTR Grant (NIH)

# **Indigenous Health MPH**

Online, Fall 2019

# **Indigenous Health PhD**

Summer 2020

# **COVID-19 AND CANCER SCREENING**

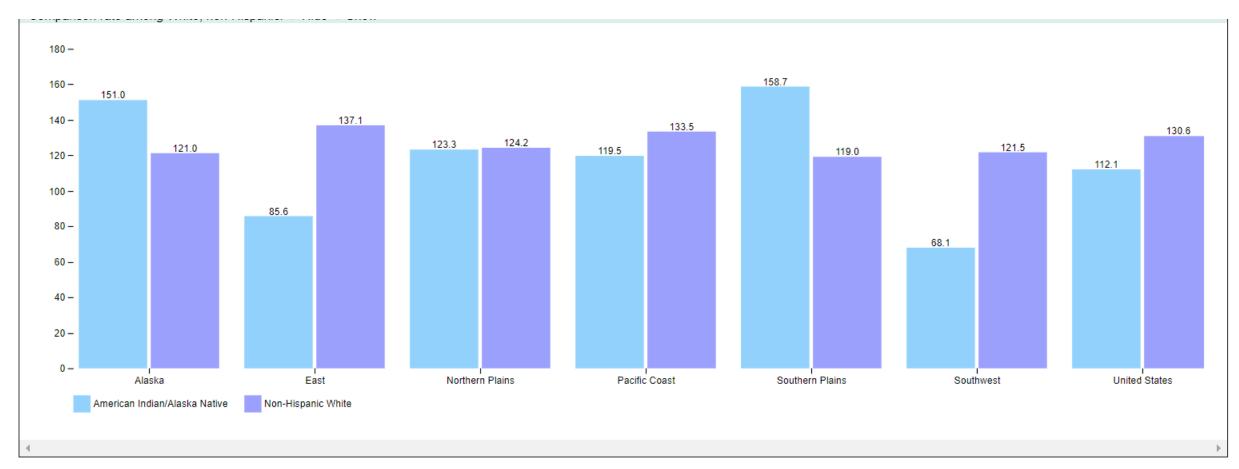
# DURADO BROOKS, MD, MPH



# **CANCER SCREENING TESTS**

- Tests Recommended by the American Cancer Society (ACS), United States Preventive Services Task Force (USPSTF) and others:
  - Mammograms for breast cancer
  - ▶ Pap smears and human papilloma virus (HPV) testing for cervical cancer
  - Stool tests, colonoscopy and other tests for colon cancer
  - ► Low-dose CT scans (LDCT) for lung cancer
  - Prostate specific antigen (PSA) for prostate cancer

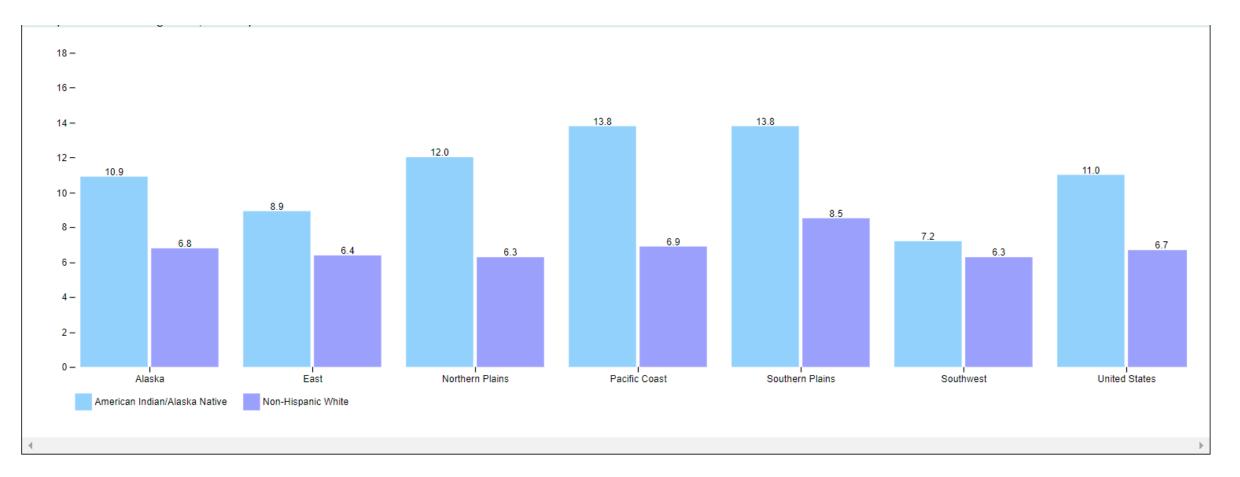
# American Indian/Alaska Native Cancer Incidence, 2012 - 2016



### Rate of New Female Breast Cancers by IHS Region (per 100,000 women)

# American Indian/Alaska Native Cancer Incidence, 2012 - 2016

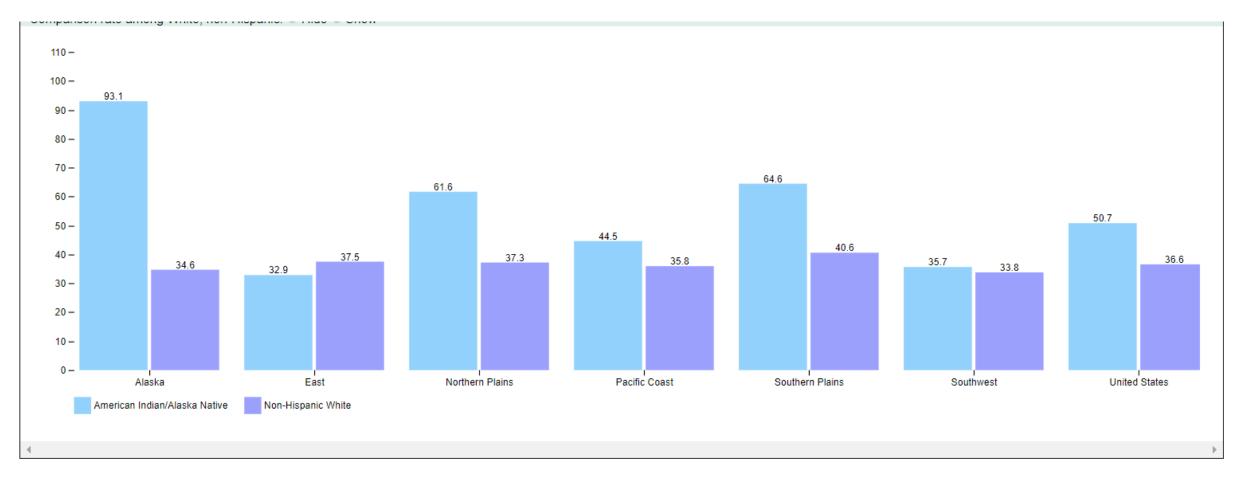
Rate of New Cervical Cancers by IHS Region (per 100,000 women)



United States Cancer Statistics: Data Visualizations

# American Indian/Alaska Native Cancer Incidence, 2012 - 2016

Rate of New Colorectal Cancers by IHS Region (per 100,000 men and women)



# American Indian/Alaska Native Screening Targets and Rates



PREVENTION		FINAL	NATIONAL TARGET
Prevention measures focus attention on early detection of disease (cancer screenings) and management of risk factors to prevent disease (tobacco cessation and HIV screening).	(CERVICAL) PAP SCREENING	36.0%	35.9%
Prevention can focus on appropriate treatment of chronic conditions (cholesterol and blood pressure treatment) to avoid complications. Prevention also focuses on healthy behaviors/lifestyles (childhood weight control and infant breastfeeding) that have been shown to prevent diseases.	COLORECTAL CANCER SCREENING	31.9%	32.6%
	MAMMOGRAPHY SCREENING	42.6%	42.0%
	TOBACCO CESSATION	28.9%	27.5%

	Breast	Colorectal	Cervix
Healthy People 2020 Target	81.0%	70.5%	93.0%
2018 Screening Rate (Total U.S. pop.)	68%	70%	85%
2018 GPRA Target	42%	32.6%	35.9%
2018 Screening Rate (GPRA)	42.6%	31.9%	36%

# **CANCER SCREENING RECOMMENDATIONS: MARCH 2020**

- On March 13, 2020, a United States national emergency was declared due to COVID-19.
- Subsequently, the American Cancer Society recommended that no one should go to a healthcare facility for routine cancer screening until further notification.
- Other societies such as The American Society of Breast Surgeons, the American College of Radiology, and the American Society for Colposcopy and Cervical Pathology also advised patients to postpone elective care – including cancer screening – and plan to reschedule screening tests when healthcare facilities resume screening.

These recommendations apply only to people at average risk of cancer who do not have any signs or symptoms of cancer. Those with symptoms of cancer (e.g. a breast lump; blood in the stool, etc.) or those at a higher risk of cancer (e.g., women who have a mutation on a BRCA gene, etc.) should consult with a health care professional for guidance, since they may need to be evaluated more quickly than those at average risk.


# SCREENING RATES DURING COVID-19 PANDEMIC

- The COVID-19 pandemic has led to unprecedented drops in breast, colorectal, and cervical cancer screenings
  - Decreases of 83 90% compared to three-year averages
- The resulting backlog of cancer screenings will pose significant challenges for health systems as they adopt new processes and protocols necessary to safely restart screening.

https://www.iqvia.com/insights/the-iqvia-institute/covid-19/shifts-in-healthcare-demand-delivery-and-care-duringthe-covid-19-era

# Diagnostics used to screen and monitor cancer have dropped dramatically due to postponement of non-essential visits

Exhibit 14: Reduction in Diagnostic Testing Procedures, Week Ending April 10 Compared to February 2020

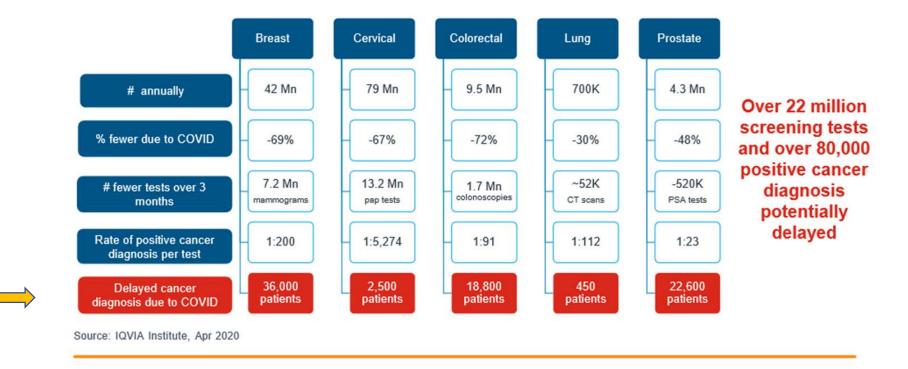


Source: IQVIA Real World Claims, April 17, 2020

### ESTIMATES OF DELAYED/MISSED CANCER DIAGNOSES

# Over 22 million screening tests for five common tumors may be disrupted, risking delayed or missed diagnoses for 80,000 patients

Exhibit 15: Modeled Impact of Reduced Screening Tests Three Months Ending June 5, 2020



# **RESUMING CANCER SCREENING AND ELECTIVE CARE**

- As rates of infection and life-threatening illness have either been averted or significantly diminished, various areas around the country are now easing restrictions on elective medical care.
- Recommendations related to re-opening should be flexible, especially if there as a resurgence of COVID 19 cases in any community – in which case elective cancer screenings may be restricted again.

# **RESUMING CANCER SCREENING**

# Some Issues Related to Re-Opening

- Institutions are gradually re-introducing cancer screening based local circumstances but usually not coordinated or taking place at the same time everywhere (different facilities may have different approaches).
- In most places capacity will be lower than usual (25% 50% less than pre-pandemic in many settings).
- There will be a need to reconcile missed care with care already scheduled at the time of reopening (complicating efforts to alleviate the backlog).

# **RESUMING CANCER SCREENING**

As sites re-open there will be a need to prioritize based on patient circumstances. These include:

- Symptomatic patients.
- Patients who had an abnormal screening exam before the shutdown, and were scheduled for diagnostic evaluation.
- Patients who had undergone evaluation prior to the shutdown and were scheduled for biopsies or procedures.
- High-risk patients for whom regular screening or further diagnostic evaluation is a higher priority due to the higher probability of disease.
- ▶ Patients who are asymptomatic, but behind in adherence.
- ▶ New patients just arriving at the age to begin screening.



# **RESUMING CANCER SCREENING: WHAT TO TELL PATIENTS**

Screening facilities should have new precautions in place:

- Patients should be provided with a phone number or online service to answer any questions before or after the screening procedure
- EVERYONE in the facility—including patients—should be wearing a mask. This helps prevent others from infecting those around them
- The facility staff should do everything possible to keep people —including staff at least six feet apart.
- Waiting rooms should not be crowded. This may mean fewer available appointments or waiting in your car until they call you into the office.



# **RESUMING CANCER SCREENING: WHAT TO TELL PATIENTS**

Screening facilities should have new precautions in place:

- They should check everyone for symptoms of COVID 19 before entering the screening facility. Those symptoms include:
  - Cough
  - Shortness of breath or difficulty breathing
  - Fever
  - Chills
  - Muscle pain
  - Sore throat
  - New loss of taste of smell
- If patients have any of these symptoms, DON'T GO TO THE SCREENING FACILITY. They should call the facility to discuss their symptoms and get their guidance on rescheduling the screening test. You may also want to contact your primary care provider to discuss testing for COVID-19.



# **RESUMING CANCER SCREENING: WHAT TO TELL PATIENTS**

Patient precautions:

- Everything possible should be done to decrease contact with any clipboard or other device such as a credit card machine during your visit. Preferably, information regarding insurance, health and payment should be obtained securely before the visit so that patients don't have to do that in the office.
- Patients should avoid bringing items into the facility or leaving anything—even magazines and newspapers.
- ► Avoid touching surfaces and items
- Hand sanitizer should be easily available throughout the facility. Patients and staff should use the sanitizer or wash their hands frequently, especially after touching something in the office.





# CANCER SCREENING AND PREVENTION RECOMMENDATIONS

- Some individuals may be advised that their test may be safely postponed until a later time.
  - For example, many women still get an annual mammogram, but for women age 55 or older, at average risk, and with no signs or symptoms of breast disease it may be appropriate to delay having a mammogram for up to every two years. Once things are back to normal, these women could return to an annual schedule, or continue screening every 2 years.
  - Cervical cancer guidelines recommend testing at wider intervals (every 3 or 5 years depending on the test used; no annual testing). Women over 65 with a history of normal exams over the past 10 years may be able to safely stop.
- Men and women of advanced age or with life-limiting health issues may be able to cease cancer screening.

# CANCER SCREENING RECOMMENDATIONS DURING THE PANDEMIC

▶ Most cancer screenings are dependent on a single test, requiring a visit to a medical facility

- Mammography
- ► Cervical/vaginal specimen colletion
- Low-dose CT scans

Due to the availability of options (including tests done at home), screening for colorectal cancer can be viewed as an "outlier" during the pandemic


# ACS CRC SCREENING RECOMMENDATIONS FOR AVERAGE RISK

Begin screening at age 45, using any of the following options:

### Stool-based tests:

- Fecal immunochemical test (FIT) every year
  High sensitivity guaiacbased fecal occult blood test (HS-gFOBT) every year
- Multi-target stool DNA test (mt-sDNA) every 3 years





### Structural (visual) exams:

- ► Colonoscopy every 10 years
- ►CT Colonography every 5 years
- ► Flexible sigmoidoscopy every 5 years



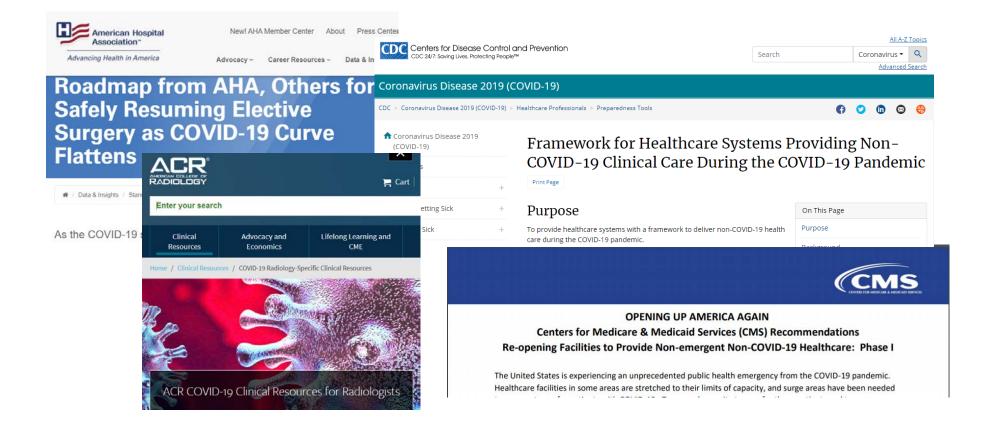
# **CRC SCREENING RECOMMENDATIONS DURING THE PANDEMIC**

- Providers and systems should take advantage of home-based options for CRC screening.
  - FIT, guiaic-based tests and multitarget stool DNA testing (mt-sDNA or Cologuard) are all performed on a stool sample collected at home.
- Kits can be mailed to patients or picked up in a laboratory, and returned the same way.
- FIT or guiaic testing every year, and Cologuard testing every three years are all evidence-based screening methods that:
  - ▶ allow for CRC screening to continue during the pandemic, and
  - help avoid a colonoscopy backlog for overwhelmed health systems.

*Remember: Every positive result <u>must</u> be followed up with colonoscopy* 

# **RE-STARTING NON-ESSENTIAL MEDICAL SERVICES**

### Guidance on resuming non-essential care has been provided by numerous organizations




### LATEST INFORMATION ON COVID-19 AND CANCER

### American Cancer Society's COVID-19 Hub

### **Coronavirus, COVID-19, and Cancer**

If you're having trouble finding the information you need about coronavirus and COVID-19, the illness caused by the current strain of coronavirus, we're here to help with current and reliable information. We are available via live chat or our 24-hour helpline at 800-227-2345.

### WHAT YOU NEED TO KNOW



Common questions about coronavirus and cancer

How cancer patients, care, and treatment might be affected.



What to ask your health care team about COVID-19

Questions to ask so you can get the answers you need.



Infections in people with cancer

Why people with cancer can be more at risk and what to watch for.

# THANK YOU!



cancer.org | 1.800.227.2345

# Questions & Discussion